

REINFORGED

FOR PEACE OF MIND

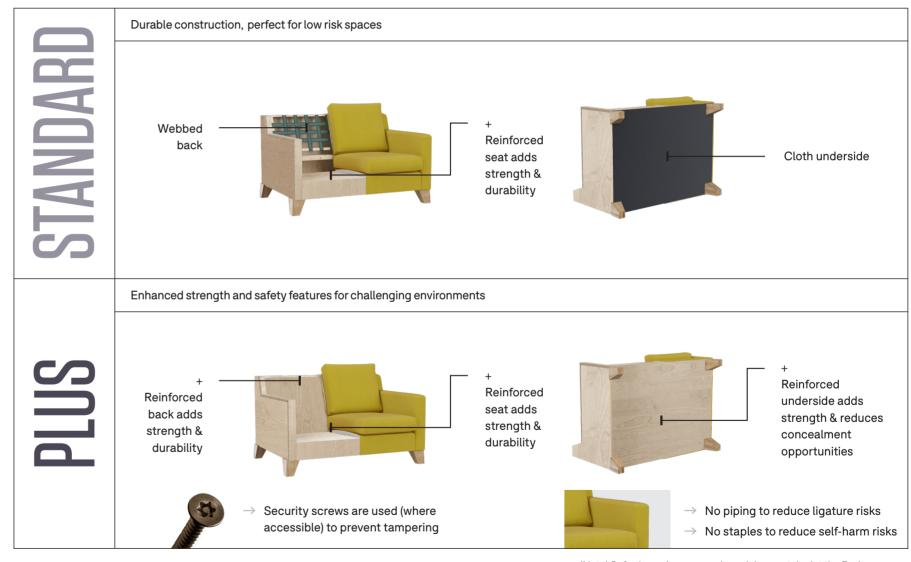


Our sofas are available in both "Standard" and "Plus" levels of reinforcement.

Choose the version which suits your environment best.




STANDARD VS PLUS



(Note) Sofa shown is an example and does not depict the Burla range





The **Burla** and **Burla Plus** seating range is available as an armchair, 2-seater, and 3-seater.

Designed for safety and stability, Burla features a flared, tapered shape to enhance reduced-ligature safety while ensuring stability with its wide base. Sloped arms provide a comfortable seating position, while the low back design improves room visibility.

Burla has been strength and stability tested for severe contract use and the seat has been static load tested to 500kg, ensuring its durability in demanding settings. Despite its robust design, the range features a compact footprint, making it ideal for challenging environments where space is limited.

A continuous, smooth design allows for easy cleaning, while the removable seat cushion facilitates contraband checks.

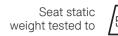
Burla Plus includes a fully reinforced seat and backrest with a solid baseboard for added durability and strength.

Zero-depth, anti-stash seams further enhance safety, and the new burst-proof zip on Burla Plus models is impact- and damageresistant, making it ideal for medium to high-risk environments.



BURLA









775H | 1040W | 890D (mm) Seat height: 450mm Weight: 48kg



Burla 2-Seater Single fabric: 1BA2-200

775H | 1570W | 890D (mm) Seat height: 450mm Weight: 62kg



Burla 3-Seater Single fabric: 1BA2-200

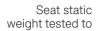
775H | 2100W | 890D (mm) Seat height: 450mm Weight: 80kg

KEY FEATURES	OPTIONS		
 → Low back to improve room visibility → Sloped angular design to improve safety and deter lifting → Removable seat cushion facilitates contraband checks → Standard levels of reinforcement → Seat static internal load test to 500kg 	Feet (30mm height) in solid birch with black lacquer Dual fabric option - seat cushions can be specified differently to the rest of the chair Wide choice of water-resistant upholstery	Available in Standard Plus levels of reinforce	and



BURLA PLUS













Burla Plus Armchair Single fabric: 1BA1-900

775H | 1040W | 890D (mm) Seat height: 450mm Weight: 54kg

Burla Plus 2-Seater Single fabric: 1BA2-900

775H | 1570W | 890D (mm) Seat height: 450mm Weight: 76kg

Burla Plus 3-Seater Single fabric: 1BA2-900

775H | 2100W | 890D (mm) Seat height: 450mm Weight: 98kg

Burst-proof zip on seat cushion, available on Plus models only!

KEY FEATURES

- → Low back to improve room visibility
- ightarrow Sloped angular design to improve safety and deter lifting
- → Removable seat cushion facilitates contraband checks
- ightarrow Fully reinforced to deter misuse
- → Zero-depth, anti-stash seams
- → Seat static internal load test to 500kg

OPTIONS

- → Feet (30mm height) in solid birch with black lacquer
- ightarrow Dual fabric option seat cushions can be specified differently to the rest of the chair
- \rightarrow Wide choice of water-resistant upholstery







See for yourself...

To arrange a demonstration or book a visit to our showroom, please call +44 (0)1622 237830

Pineapple, Westmead, Aylesford, Maidstone, Kent, ME20 6XJ



+44 (0)1622 237830



sales@pineapplecontracts.com



uk.pineapplecontracts.com

