



The **Rock Lounge** range brings together modern style and lasting durability in a versatile seating solution designed for demanding environments. With four distinct chair options—low back or high back, with or without arms, each chair features tapered legs and a cross-braced sled base, offering enhanced strength and manoeuvrability, while the low seat height provides a relaxed, comfortable position for extended use.

An expansion of our popular Rock Dining range, Rock Lounge has been developed to meet the growing demand for robust yet stylish lounge seating. Each chair is fitted with CMHR (Combustion Modified High Resilience) foam seat and back cushions, securely fixed to deter tampering or misuse. Upholstery is available in a wide variety of fabrics, from bold statement colours to soft, neutral tones. These materials have been carefully selected for their high durability, water resistance, ease of cleaning, and fire-retardant properties—meeting safety standards including Crib 5 and Crib 7.

A key feature of the range is its expertly crafted solid birch frame, with interconnected legs creating a rigid, supportive structure that stands up to heavy use while minimising wear over time. Tested to withstand up to 500kg static load, the Rock Lounge collection offers a perfect balance of contemporary design and durability ideal for high-traffic lounges, breakout areas, and public spaces.



ROCK LOUNGE

Seat static weight tested to





Rock Lounge low back chair 1RKL1-200

775H | 653W | 690D (mm) Seat height: 425mm Weight: 14kg



Rock Lounge low back armchair 1RKL1-100

775H | 763W | 690D (mm) Seat height: 425mm Weight: 16.5kg



Rock Lounge high back chair 1RKH1-200

935H | 653W | 727D (mm) Seat height: 425mm Weight: 16.5kg



Rock Lounge high back armchair 1RKH1-100

935H | 763W | 727D (mm) Seat height: 425mm Weight: 18kg

KEY FEATURES

- ightarrow Strong and durable solid birch frame
- ightarrow Contoured plywood seats with durable high-pressure white laminate finish
- ightarrow Low seat height for a comfortable lounge position
- $\rightarrow \,$ Fixed seat and back cushions for additional comfort
- ightarrow Cross-braced sled base provide additional strength and manoeuvrability
- ightarrow Strength and stability tested for severe contract use (BS EN 16139:2013 Test Level 2)
- ightarrow Designed to complement the Rock Dining range

OPTIONS

- ightarrow High and low back options
- ightarrow Available with and without arms
- ightarrow Wide choice of water-resistant upholstery for seat and back cushions

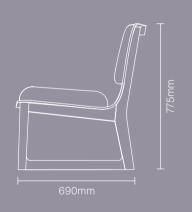


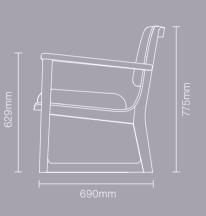
Available with matching coffee tables

Low back chair Registered design 6424432



653mm









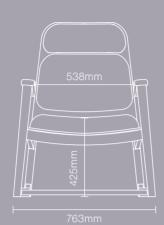
High back chair

Registered design 642443

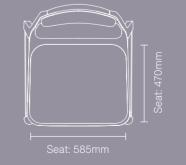


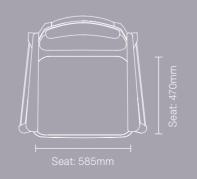
653mm





T27mm





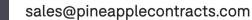
See for yourself...

To arrange a demonstration or book a visit to our showroom, please call +44 (0)1622 237830

Pineapple, Westmead, Aylesford, Maidstone, Kent, ME20 6XJ



+44 (0)1622 237830



uk.pineapplecontracts.com

